GPS Active Antenna Module - Magnet Base

APAMP-128



RoHS/RoHS II compliant



Lead in copper alloy exemption (6c); and Lead in glass exemption (7c-I)

MSL level: Not Applicable

FEATURES:

- High Reliability/Sensitivity
- Compact Size
- Easy to install (magnet base)
- ROHS Compliant

> TYPICAL APPLICATIONS:

- Automotive Navigation
- Automotive Monitoring
- · Personal Tracking

> STANDARD SPECIFICATIONS:

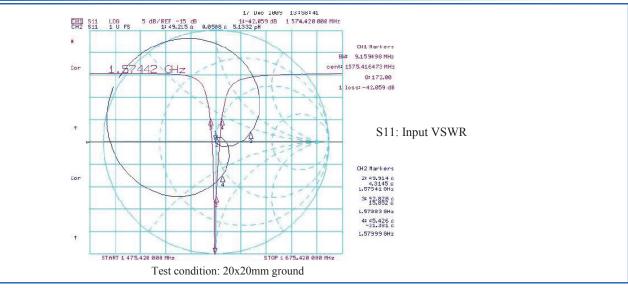
Antenna

Parameters	Min.	Тур.	Max.	Units	Note
Center Frequency	1574.40	1575.42	1576.44	MHz	
Bandwidth	10.0			MHz	
VSWR			1.5:1		
Polarization Model		RHCP			(Right Hand Circular Polarization)
Impedance		50		Ω	
Gain		2.0		dBic	(Based on 70× 70mm ground plane)
Operating Temperature	-40		+80	°C	
Storage Temperature	-45		+85	°C	

Low Noise Amplifier (LNA)

Parameters	Min.	Тур.	Max.	Units	Note
Center Frequency	1574.40	1575.42	1576.44	MHz	
DC Voltage	3.0		5.0	V	
Gain	24	27	30	dB	$(+25^{\circ}C \pm 10^{\circ}C)$
Output VSWR			2.0		
Noise Figure			1.5		$(+25^{\circ}C \pm 10^{\circ}C)$
DC current	5.5	8.5	11.5	mA	(At 3.0V)

> ANTENNA'S IMPEDANCE AND RETURN-LOSS CHARACTERISTICS





5101 Hidden Creek Ln Spicewood TX 78669 Phone: 512-371-6159 | Fax: 512-351-8858 For terms and conditions of sales, please visit: www.abracon.com

REVISED: 04-20-21

ABRACON IS ISO9001-2015 CERTIFIED

GPS Active Antenna Module - Magnet Base

APAMP-128

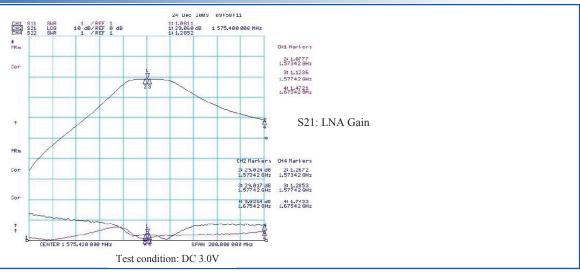


RoHS/RoHS II compliant Lead in copper alloy exemption (6c); and Lead in glass exemption (7c-I)

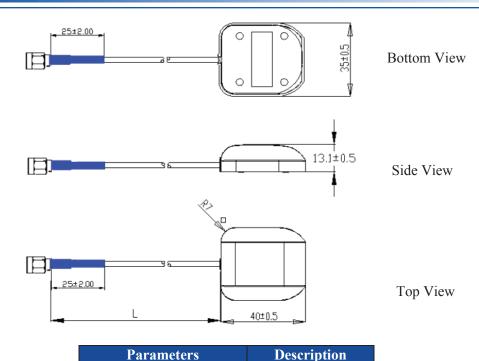


40.0 X 35.0 X 13.1mm

LNA REFLECTION PROFILE



OUTLINE DRAWING:



Parameters	Description		
L (Cable Length)	300±10cm		
Antenna	Dielectric Ceramic		
RF Cable	RG174		
PCB	FR4		
RF Connector	SMA-J3		
Shielding	Tinplate		
Thickness	13.5mm		
Mounting Type	Magnet Base		

Unit:mm



GPS Active Antenna Module - Magnet Base

APAMP-128



 $RoHS/RoHS\ II\ compliant$ Lead in copper alloy exemption (6c); and Lead in glass exemption (7c-I)



40.0 X 35.0 X 13.1mm

▶ PRODUCT IMAGE:



> PACKAGING:

Each 630 x 460 x 105 mm size carton includes 100 pieces of antenna.





CAUTION:

- (1) Do not apply excess mechanical stress to the component body or terminations. Do not attempt to re-form or bend the components as this will cause damage to the component.
- (2) Do not expose the component to open flame.
- (3) This specification applies to the functionality of the component as a single unit. Please insure the component is thoroughly evaluated in the application circuit.

ATTENTION: Abracon LLC's products are COTS – Commercial-Off-The-Shelf products; suitable for Commercial, Industrial and, where designated, Automotive Applications. Abracon's products are not specifically designed for Military, Aviation, Aerospace, Life-dependent Medical applications or any application requiring high reliability where component failure could result in loss of life and/or property. For applications requiring high reliability and/or presenting an extreme operating environment, written consent and authorization from Abracon LLC is required. Please contact Abracon LLC for more information.

