IL3R Series

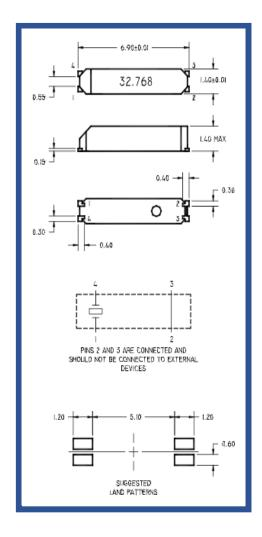


Product Feature:

Low Cost SMD Low ESR Compatible with Leadfree Processing

Applications: Fiber Channel Server & Storage Sonet/SDH 802.11/ Wifi

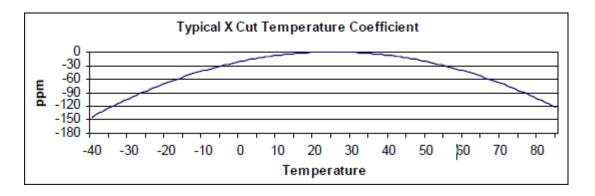
Frequency	32.768kHz	
Equivalent Series Resistance	65 k Ohms Maximum	
Shunt Capacitance (Co)	1.8 pF Typical	
Frequency Tolerance (at 25°C)	±20ppm (or specify)	
Frequency Stability (over Temperature)	Parabolic, -0.035ppm / ° C2 ± 0.010 ppm / ° C2	
Turn over Temperature	+25°C ±5°C	
Load Capacitance	6pF, 7pF, 9pF, 12.5pF or specify	
Drive Level	0.1 μW Typical, 1 μWatt Maximum	
Aging	±3ppmn Maximum / First Year	
Operating Temperature Range	-40°C to +85°C	
Storage Temperature Range	-55° C to +125° C	
Insulation Resistance	500 Mohms Minimum (at 100Vdc +/-15Vdc)	



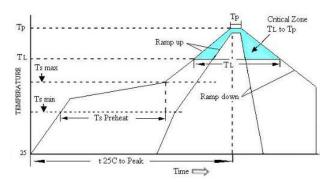
Part Number Guide		Sample Part Number: IL		L3R – HX5F12.5 – 32.768 kHz		
Package	Stability (ppm) at Room Temperature	Stability (ppm) over Operating Temperature	Operating Temperature Range	Mode	Load Capacitance (pF)	Frequency
IL3R -	H = ±20ppm	X = X Cut	5 = -40C to +85C	F = Fundamental	6 = 6pF 7 = 7pF 9 = 9pF 12.5 = 12.5pF	-32.768 kHz



Typical X Cut Temperature Coefficient:



Pb Free Solder Reflow Profile:



Units are backward compatible with 240C reflow processes

Ts max to T∟ (Ramp-up Rate)	3°C / second max	
Preheat		
Temperature min (Ts min)	150°C	
Temperature typ (Ts typ)	175°C	
Temperature max (Ts max)	200°C	
Time (Ts)	60 to180 seconds	
Ramp-up Tate (T _∟ to Tp	3°C / second max	
Time Maintained Above		
Temperature (T∟)	217°C	
Time (T _{L)}	60 to 150 seconds	
Peak Temperature (Tp)	260°C max for 10 seconds	
Time within 5°C to Peak	20 to 40 accords	
Temperature (Tp)	20 to 40 seconds	
Ramp-down Rate	6°C / second max	
Tune 25°C to Peak Temperature	8 minutes max	

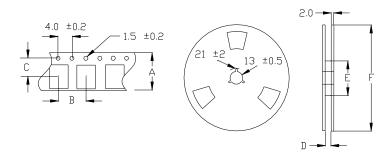
Package Information:

MSL = Level 1

Termination = e1 (Sn/Cu/Ag over Ni over Kovar base metal)

RoHS/RoHS III Compliant. Pb in high temperature solder (exempt7(a) per 2015/863/EUAnnex)

Tape and Reel Information:



Quantity per Reel	3000
Α	16.0 ±0.3
В	4.0 ±0.2/8.0±0.1
С	7.5 ±0.2
D	17.5 ±1.5
E	60/80
F	180/330

IL3R Series



Environmental Specifications:

Thermal Shock	MIL-STD-883, Method 1011, Condition A
Moisture Resistance	MIL-STD-883, Method 1004
Mechanical Shock	MIL-STD-883, Method 2002, Condition B
Mechanical Vibration	MIL-STD-883, Method 2007, Condition A
Resistance to Soldering Heat	J-STD-020C, Table 5-2 Pb-free devices (except 2 cycles max)
Hazardous Substance	Pb-Free / RoHS/ Green Compliant
Solderability	JESD22-B102-D Method 2 (Preconditioning E)
Terminal Strength	MIL-STD-883, Method 2004, Test Condition D
Gross Leak	MIL-STD-883, Method 1014, Condition C
Fine Leak	MIL-STD-883, Method 1014, Condition A2, R1 = 2x10-8 atm cc/s
Solvent Resistance	MIL-STD-202, Method 215