AK3LP

Request Samples 🕥

Check Inventory

3.2 x 2.5 x 1.0 mm RoHS/RoHS II Compliant MSL Level = N/A

Features

- Exceptionally Low RMS Jitter: 117fs Typ (@ 156.25MHz)
- Available in industry standard frequencies between 100MHz & 156.25MHz
- ± 25 ppm stability over industrial operating temperature (-40°C to +85°C)
- 1.8V, 2.5V, 3.3V, 1.71V to 3.63V Continuous supply voltage options
- Industry standard 3.2 x 2.5 x 1.0 mm footprint
- Based on 3rd overtone, quartz crystal technology
- Available in Abracon's global distribution network
- Output Enable (Pad 1 or Pad 2 Active High) options available

Applications

- Optical Transceivers and Modules
- Data Centers, Storage, and Servers
- Networking switches and gateways
- 100G/200G/400G/800G Ethernet
- Fibre Channel/SONET/SDH/PCIe
- Industrial and FPGA applications
- Test & measurement

Key Electrical Specifications

Parameters		Min.	Typ.	Max.	Unit	Notes
Frequency Range		100		156.25	MHz	
Standard Available Frequencies		100.000, 114.285, 122.880. 125.000, 148.500, 150.000, 155.520, 156.250			MHz	Contact Abracon for availability of frequencies not listed
Supply Voltage (Vdd)		2.97	3.3	3.63		Option "A"
		2.375	2.5	2.625	v	Option "B"
		1.71	1.8	1.89		Option "C"
		1.71		3.63		Option "E"
Supply Current (Idd) HCSL			12	20	mA	@ 100MHz, Vdd=3.3V
			15	24		@ 156.25MHz, Vdd=3.3V
Operating Temperature Range		-20		70	°C	Option "D"
		-40		85		Option "F" or "Q"
Storage Temperature		-55		150	°C	
Frequency Tolerance [Note 1]		-10	<±5	10	ppm	
Frequency Stability over Note	2,3]	-15	$< \pm 10$	15		Option "D" (-20°C to +70°C)
Operating Temperature Rang		-20	<±15	20	ppm	Option "Q" (-40°C to +85°C)
		-25	$<\pm20$	25		Option "F" (-40°C to +85°C)
First Year Aging		-3		3	ppm	At 25°C
All-Inclusive Frequency Acc	uracy	-40		40		Option "D" (-20°C to +70°C)
(Total Stability) [Notes 4]		-45		45	ppm	Option "Q" (-40°C to +85°C)
		-50		50		Option "F" (-40°C to +85°C)
Rise (Tr) / Fall (Tf) Time ^[Notes 5]			0.45	0.7	ns	RL=No Load
Duty Cycle		45		55	%	
Start-up Time [Note 2]			< 2	5	ms	

Note 1: Frequency Accuracy (Initial Set-Tolerance), at time of shipment (pre-reflow), relative to carrier frequency, @+25°C

Note 2: Relative to initial measured frequency $@, +25^{\circ}C$

Note 3: Option Q only available in select frequencies. Please contact Abracon for availability

Note 4: Includes post reflow frequency accuracy, temperature stability, load pulling, power supply variation, and 10-year aging

Note 5: Measured over 20% to 80% of waveform



5101 Hidden Creek Ln Spicewood TX 78669 Phone: 512-371-6159 | Fax: 512-351-8858 For terms and conditions of sales, please visit: www.abracon.com

REVISED: 07-19-23

AK3LP

Request Samples 🕥

Check Inventory

3.2 x 2.5 x 1.0 mm RoHS/RoHS II Compliant MSL Level = N/A

Parameter	'S		Min.	Тур.	Max.	Unit	Notes
Differential		Voh	0.550		0.900	v	
Output High Voltage (VOH) Output Low Voltage (VOL)	HCSL	Vol	-0.15	0.00	0.15	v	R _L = No Load
Output Voltage Swing (Vopp)			0.550			V	
Ordenet English & Dischie Control			0.7*(V _{dd})			V	Output Enable or No Connect
Output Enable & Disable Control	Output Enable & Disable Control				0.3*(V _{dd})		Output Disable (High Impedance)
Output Enable Time			< 1	5.0	ms		
Output Disable Time				0.2	μs		
Output Disable Current Consumption					10	μΑ	$OE \le 0.3V$
RMS Phase Jitter (12kHz to 20MHz from Carrier)		Se	ee Table 1 belo)W		Vdd, output logic type and Carrier frequency dependent	

Table 1 RMS Phase Jitter 12kHz – 20MHz BW [Note 6, 7]							
Frequency (MHz)	Vdd (V)	RMS	Jitter				
Frequency (MIIIZ)	vuu (v)	Typ. (fs)	Max (fs)				
100	1.8	188	225				
	2.5	188	225				
	3.3	185	225				
	1.8	127	150				
156.25	2.5	111	150				
	3.3	117	150				

Note 6: Guaranteed by characterization; RMS Phase Jitter specifications are inclusive of any spurs

Note 7: Phase jitter measured with Keysight E5052B Signal Source Analyzer



5101 Hidden Creek Ln Spicewood TX 78669 Phone: 512-371-6159 | Fax: 512-351-8858 For terms and conditions of sales, please visit: www.abracon.com

REVISED: 07-19-23

AK3LP

Request Samples 🕥

Check Inventory

ESD Sensitive (Pb)

3.2 x 2.5 x 1.0 mm **RoHS/RoHS II Compliant** MSL Level = N/A

Absolute Maximum Ratings [Note 8]

Parameters	Min.	Тур.	Max.	Unit	Notes
Supply Voltage	Vss-0.5		5	V	
Input Voltage	Vss-0.5		V _{DD} +0.5	V	
Output Voltage	Vss-0.5		V _{DD} +0.5	V	
Maximum Junction Operating Temperature			150	°C	
Ambient Operating Temperature Range	-40		85	°C	Industrial
Ambient Operating Temperature Range	-20		70	°C	Extended Commercial
Reflow Temperature			260	°C	See Reflow Profile
ESD Protection	4kV HBM	I, 300V MM, 1	2kV CDM		

Note 8: Stresses above those listed under "Absolute Maximum Ratings" may cause permanent damage to the device. This is a stress rating only and functional operation of the device at those or any other conditions above those indicated in the operational sections of this specification is not intended. Exposure to maximum rating conditions for extended periods may affect device reliability. The data sheet limits are not guaranteed if the device is operated beyond the recommended operating conditions.



5101 Hidden Creek Ln Spicewood TX 78669 Phone: 512-371-6159 | Fax: 512-351-8858 For terms and conditions of sales, please visit: www.abracon.com

REVISED: 07-19-23

AK.	3LP	Request Samples	Check Inventory () ESD Sensitive	3.2 x 2.5 x 1.0 mm RoHS/RoHS II Compliant MSL Level = N/A
Options and Part Ic	dentification ^[Note 9]			
(1): Output H: HCSL (2):	K3LP (3): Stability ov D: ±15 ppm over -20 Q: ±20 ppm over -40°C F: ±25 ppm over -40°C (**) Contact Abracon for av Vdd A: 3.3V B: 2.5V C: 1.8V .71 ~ 3.63V	<u>0°C to +70°C</u> <u>C to +85°C (**)</u> <u>0°C to +85°C</u> vailability (4): 1: OE P	(5): Output Frequency in MHz Please specify the Frequency in units of MHz out to 4 <u>-digit</u> accuracy after the decimal. <i>Example:</i> "156.2500"=156.25MHz OE Function in 1; Active High in 2; Active High	(6): Packaging Blank: Bulk T: Tape & Reel 1,000 units T3: Tape & Reel 3,000 units
AK3 AK3 AK3	Number Example: 3LPHAF1-156.2500 3LPHAF1-156.2500 3LPHAF1-156.2500 Abracon for non-standard part number of	Т Т3	sts with carrier frequency callouts u	o to 5 & 6 digit accuracy after the
 •	5101	Hidden Creek Ln Spicewoo	od TX 78669	



5101 Hidden Creek Ln Spicewood TX 78669 Phone: 512-371-6159 | Fax: 512-351-8858 For terms and conditions of sales, please visit: www.abracon.com

REVISED: 07-19-23

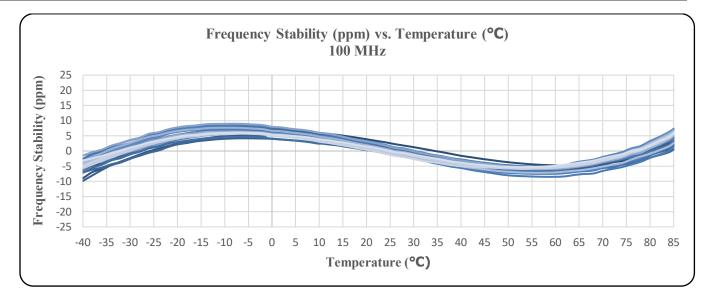
AK3LP

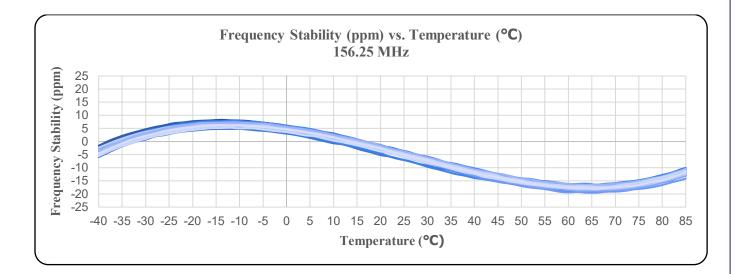
Request Samples 🕥

Check Inventory

3.2 x 2.5 x 1.0 mm RoHS/RoHS II Compliant MSL Level = N/A

Typical Frequency vs. Temperature Characteristics

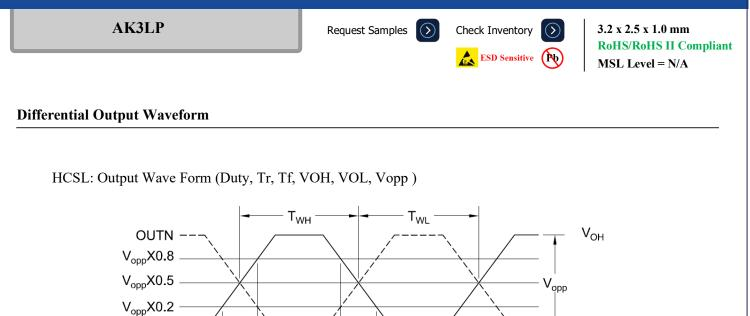


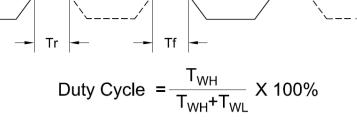




5101 Hidden Creek Ln Spicewood TX 78669 Phone: 512-371-6159 | Fax: 512-351-8858 For terms and conditions of sales, please visit: www.abracon.com


REVISED: 07-19-23





Recommended Test Circuit [Note 10]

OUT -




ABRACON IS ISO9001-2015 CERTIFIED

Phone: 512-371-6159 | Fax: 512-351-8858 For terms and conditions of sales, please visit: www.abracon.com

REVISED: 07-19-23

VOL





5101 Hidden Creek Ln Spicewood TX 78669 Phone: 512-371-6159 | Fax: 512-351-8858 For terms and conditions of sales, please visit: www.abracon.com

REVISED: 07-19-23



Reflow Profile [JEDEC J-STD-020]

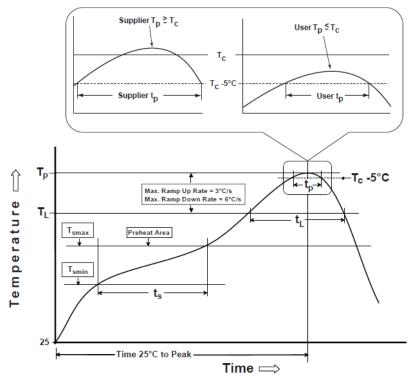


Table 1

SnPb Eutectic Process Classification Temperatures (Tc) Package Thickness Volume mm³ <350</th> Volume mm³ <u>>350</u> <2.5 mm</td> 235 °C 220 °C

220 °C

220 °C

<u>></u>2.5 mm Table 2

Pb-Free Process Classification Temperatures (Tc)								
Package Thickness	Volume mm ³ <350	Volume mm ³ 350-2000	Volume mm ³ >2000					
<1.6 mm	260 °C	260 °C	260 °C					
1.6 mm - 2.5 mm	260 °C	250 °C	245 °C					
>2.5 mm	250 °C	245 °C	245 °C					

Profile Feature	Sn-Pb Eutectic Assembly	Pb-Free Assembly
Preheat / soak		
Temperature minimum (T _{smin})	100°C	150°C
Temperature maximum (T _{smax})	150°C	200°C
Time (T _{smin} to T _{smax}) (t _s)	60 - 120 sec.	60 - 120 sec.
Average ramp-up rate (T _{smax} to T _P)	3°C/sec. max	3°C/sec. max
Liquidous temperature (T _L)	183°C	217°C
Time at liquidous (t_L)	60 - 150 sec.	60 - 150 sec.
Peak package body temperature (T _P)*	see Table 1	see Table 2
Time (t _p)** within 5°C of the specified classification temperature (T _C)	20 sec.	30 sec.
Ramp-down rate (T _p to T _{smax})	6°C/sec. max	6°C/sec. max
Time 25°C to peak temperature	6 min. max	8 min. max
Reflow cycles	2 max	2 max

*Tolerance for peak profile temperature $(T_{\mbox{\scriptsize P}})$ is defined as a supplier minimum and a user maximum.

**Tolerance for time at peak profile temperature (t_p) is defined as supplier minimum and a user maximum.



5101 Hidden Creek Ln Spicewood TX 78669 Phone: 512-371-6159 | Fax: 512-351-8858 For terms and conditions of sales, please visit: www.abracon.com

REVISED: 07-19-23



Packaging

Blank = Bulk T = Tape & Reel 1,000 units/reel T3= Tape & Reel 3,000 units/reel Device Pad 1-In Quadrant 1 -ØDo €ı Po т Ko Bo Cover¹ Tape Tr ØD₁ Center Lines T_2 of Cavity SECTION A - A Unit: mm **Direction of Unreeling**

Tape Specifications (mm)									
Width	Ao	Во	Do	D ₁ (Min)	E1	F	Ко		
8mm	*	*	1.5+0.1/-0.0	1.0	1.75±0.1	3.5±0.05	*		

*Note: Compliant to EIA-481

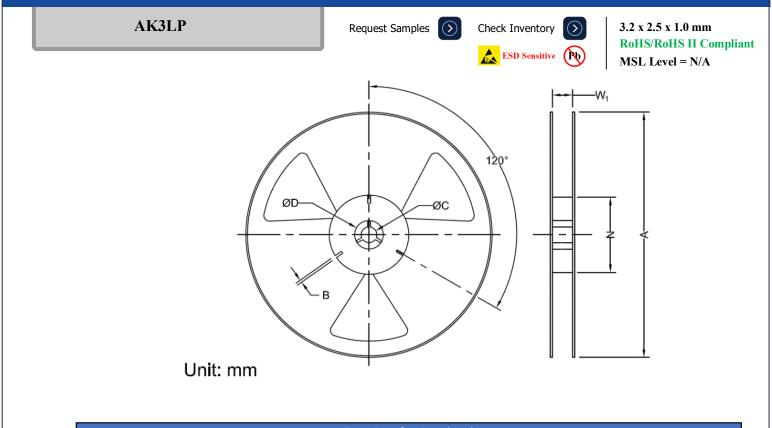
Tape Specifications (mm)									
Width	P ₁	P ₂	Po	T (Max)	T ₁ (Max)	T ₂ (Max)	W (Max)		
8mm	4.0±0.1	2.0±0.05	4.0±0.1	0.6	0.1	2.5	8.3		
*Nets Consul									

*Note: Compliant to EIA-481



5101 Hidden Creek Ln Spicewood TX 78669 Phone: 512-371-6159 | Fax: 512-351-8858 For terms and conditions of sales, please visit: www.abracon.com

REVISED: 07-19-23



	Tape Specifications (mm)									
Suffix	Qty/Reel	A (Nom)	B (Min)	C (Min)	D (Min)	N (Min)	*W1			
-T	1000	178	1.5	13.0+0.5/-0.2	20.2	50	8.4+1.5/-0.0			
-T3	3000	178	1.5	13.0+0.5/-0.2	20.2	50	8.4+1.5/-0.0			

*Note: Measured at Hub

ATTENTION: Abracon LLC's products are COTS – Commercial-Off-The-Shelf products; suitable for Commercial, Industrial and, where designated, Automotive Applications. Abracon's products are not specifically designed for Military, Aviation, Aerospace, Life-dependent Medical applications or any application requiring high reliability where component failure could result in loss of life and/or property. For applications requiring high reliability and/or presenting an extreme operating environment, written consent and authorization from Abracon LLC is required. Please contact Abracon LLC for more information.



5101 Hidden Creek Ln Spicewood TX 78669 Phone: 512-371-6159 | Fax: 512-351-8858 For terms and conditions of sales, please visit: www.abracon.com

REVISED: 07-19-23