#### ACR2005I4

Request Samples



Check Inventory (>)



20.1 x 5.0 x 1.6 mm RoHS/RoHS II Compliant MSL Level = N/A

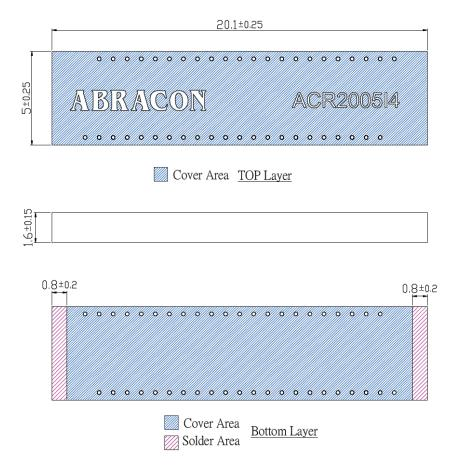
#### **Features**

- 433 MHz Monopole Chip Antenna Design
- Can be matched for 450~470 MHz Band
- Low Profile
- Peak Gain of 0.3 dBi (433 MHz)
- Omni-directional pattern
- Linear Polarization
- Surface mount device

#### **Applications**

- LPWA LoRA/ SigFox/ ISM
- IoT
  - Industrial
  - Infrastructure
- M2M
- Smart City
- Medical devices
- Home and Vehicle Automation
- TPMS (Tire Pressure Monitoring Systems)

#### **Product Image**







5101 Hidden Creek Ln Spicewood TX 78669 Phone: 512-371-6159 | Fax: 512-351-8858

**REVISED: 07-19-21** 

#### ACR2005I4

Request Samples (>)



Check Inventory (>)



20.1 x 5.0 x 1.6 mm RoHS/RoHS II Compliant MSL Level = N/A

#### **Electrical Specification**

Parameter	Specification			Unit	
	433 MHz	$z = 450 \sim 470 \text{ MHz}$		2 2	
Operating Frequency	433	450	470	MHz	
Impedance	50			Ω	
Return Loss	-23.26	-7.98		dB	
Efficiency	33.2	33.9	29.5	%	
Peak Gain	0.3	0.3 -0.3 -0.4		dBi	
Average Gain	-4.7	-4.6	-5.3	dBi	
Polarization	Linear				
Azimuth Pattern	Omni-directional		·		

### **Mechanical Specification**

Parameter	Specification	
Antenna Dimension	20.1 x 5.0 x 1.6 mm	
Mounting Type	Surface Mount	

#### **Environmental Specification**

Parameter	Specification
Operating Temperature	-40°C to +85°C
Storage Temperature	0°C to +40°C
Relative Humidity	$20\% \sim 80\%$
RoHS Compliance	Yes
Pb-Free	Yes



#### ACR2005I4

Request Samples (>)

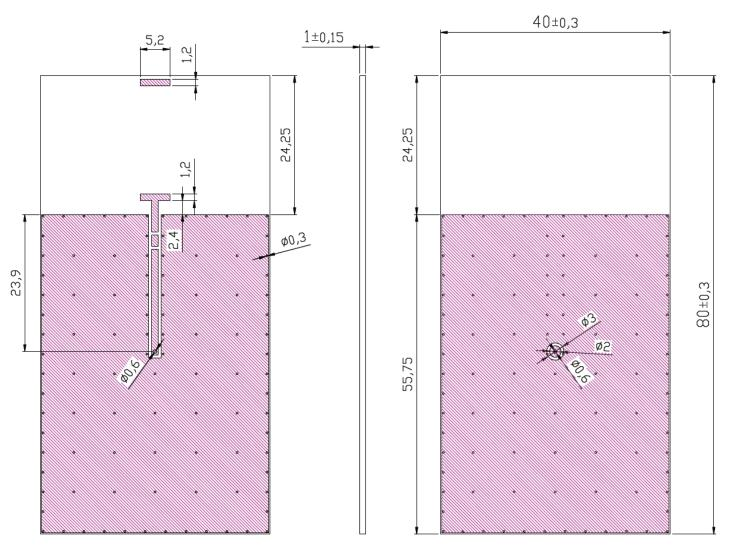


Check Inventory (>)



20.1 x 5.0 x 1.6 mm RoHS/RoHS II Compliant MSL Level = N/A

#### **Evaluation Board Dimensions**



Unit: mm



5101 Hidden Creek Ln Spicewood TX 78669 Phone: 512-371-6159 | Fax: 512-351-8858

**REVISED: 07-19-21** 

#### ACR2005I4

Request Samples (>)




Check Inventory (>)



20.1 x 5.0 x 1.6 mm RoHS/RoHS II Compliant MSL Level = N/A

#### **Evaluation Board with Matching Circuit**



Component	Specification		
	433 MHz	450 ~ 490 MHz	
L1	68 nH	47 nH	
L2	1.8 nH	2.7 nH	
C1	8.2 pF	6.8 nH	



#### ACR2005I4

Request Samples (>)

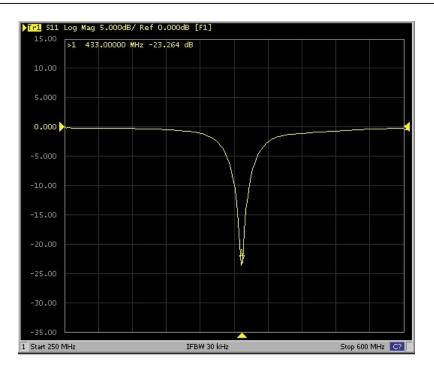


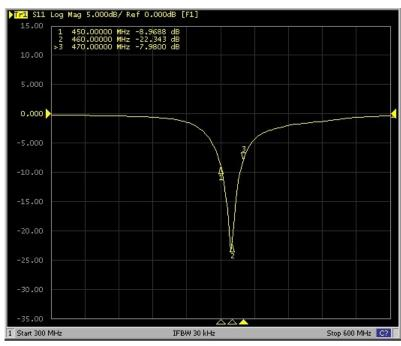
Check Inventory (>)



20.1 x 5.0 x 1.6 mm **RoHS/RoHS II Compliant** MSL Level = N/A

#### **Reflection Characteristics – Return Loss**







#### ACR2005I4

Request Samples (>)

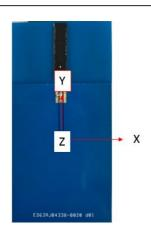


Check Inventory (>)



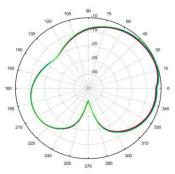
20.1 x 5.0 x 1.6 mm **RoHS/RoHS II Compliant** MSL Level = N/A

#### Radiation Characteristics - 2D Pattern

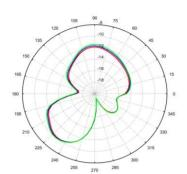


#### 433 MHz

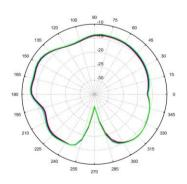
XY - Plane

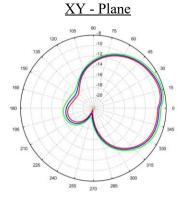


### XZ - Plane

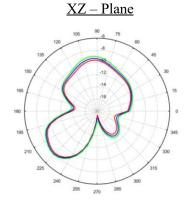


YZ - Plane

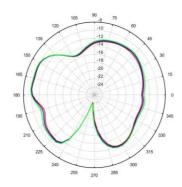




 $450\sim470~MHz$ 



YZ - Plane





5101 Hidden Creek Ln Spicewood TX 78669 Phone: 512-371-6159 | Fax: 512-351-8858

For terms and conditions of sales, please visit: www.abracon.com

**REVISED: 07-19-21** 

#### ACR2005I4

Request Samples (>)

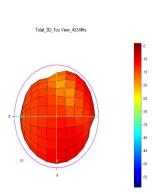


Check Inventory (>)

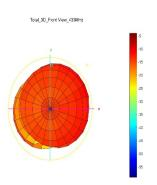


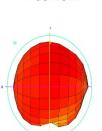
20.1 x 5.0 x 1.6 mm RoHS/RoHS II Compliant MSL Level = N/A


#### Radiation Characteristics – 3D Pattern



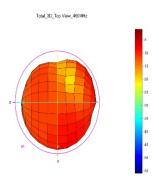
#### **433 MHz**

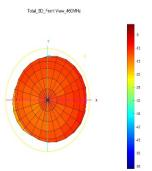


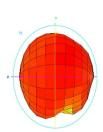


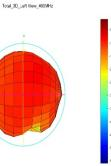


 $\underline{450 \sim 470~MHz}$ 











5101 Hidden Creek Ln Spicewood TX 78669 Phone: 512-371-6159 | Fax: 512-351-8858

For terms and conditions of sales, please visit: www.abracon.com

**REVISED: 07-19-21** 

#### ACR2005I4

Request Samples (>)



Check Inventory (>)



20.1 x 5.0 x 1.6 mm RoHS/RoHS II Compliant MSL Level = N/A

#### **Reliability Test Report**

Test Condition	Took Foregoins and Dungston		
Test Condition	Test Exposure and Duration  Expose the specimen to -40°C for 16 hours and then to normal temperature/ humidity for 24		
Low Temperature test	hours or more. After this test, examine its appearance and functions.		
High-temperature test	Expose the specimen to +85°C for 16 hours and then to normal temperature / humidity for		
	24 hours or more. After this test, examine its appearance and functions.		
High-	Subject the object to the environmental conditions of +85°C and 90-95% relative humidity		
temperature/high- humidity test	for 96 hours, then expose it to normal temperature/humidity for 24 hours or more. After this test, examine its appearance and functions.		
Thermal shock test	Subject the object to cyclic temperature change (-40°C for 30 minutes, then +85°C for 30 minutes) for 5 cycles, then expose to normal temperature/humidity for 24 hours or more.		
Sinusoidal vibration	Subject the object to vibrations of 5 to 200 to 5Hz swept in 10 minutes, 4.5G at maximum		
test	(2 mm amplitude), in X and Y directions for two hours each and in Z direction for four hours. After this test, examine its appearance functions.		
Vibration test in	Subject the object, which is packaged as illustrated, to vibrations of 15-60-15Hz swept in 6 minutes, 4G at maximum (2mm amplitude at maximum), applied in X, Y and Z directions		
packaged condition	for two hours each, i.e. six hours in total. After this test, examine its appearance and functions.		
Free fall test in	Drop the object, which is packaged as illustrated, to a concrete surface from the height of 90		
packaged condition	cm, on one comer, three edges and six faces once each, i.e. 10 times in total. After this test, examine its appearance and functions.		
Soldering heat	After the lead pins of the unit are soaked in solder bath at $270\pm5$ °C for $10\pm0.5$ seconds		
resistance test	and then be left for more than 1 hr at $25\pm5$ °C. After this test, examine its appearance and functions.		
	The device is subjected to be soldered on test PCB. Then apply 0.5 Kg (5 N) of force for		
Adhesion test	10±1 second in the direction of parallel to the substrate (the soldering should be done by reflow and be conducted with care so that the soldering is uniform and free of defect by stress such as heat shock).		



#### ACR2005I4

Request Samples



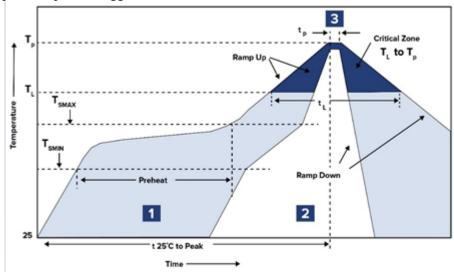
Check Inventory



20.1 x 5.0 x 1.6 mm RoHS/RoHS II Compliant MSL Level = N/A

#### **Reflow Profile**

The chip antenna can be assembled using the following Pb-free assembly. According to the standard IPC/JEDEC J-STD-020C, the temperature profile suggested is as follows:



Zone	Description	Temperature	Times
1	Preheat	$T_{SMIN} \sim T_{SMAX} \\ 150 ^{\circ}C \sim 200 ^{\circ}C$	60 ~ 120 sec
2	Ramp-Up	$T_{SMAX} \sim T_P: 3 \text{ °C/s}$	
3	Reflow	T <sub>L</sub> 217°C	$30 \sim 100 \text{ sec}$
	Peak heat	Т <sub>Р</sub> 260°С	5 sec (max)
	Ramp-Down	6 °C/s	
Time from 25°C to Peak Temperature		8 minutes (max)	
Composition of solder paste		96.5Sn/3Ag/0.5Cu	
Solder Paste Model		SHENMAO PF606-P26	

#### Soldering with Iron

- Soldering Iron Temperature : 270±10 °C
- Apply pre-heating at 120 °C for 2~3 min.
- Complete soldering for each terminal within 3 s.
  - o If the soldering iron temperature exceeds 270±10 °C or 3 seconds, it can damage the component.

<u>Note</u>: All temperature measure points are on top surface of the component. If temperature goes over the recommend, it will cause surface peeling or damage to the component.



#### ACR2005I4

Request Samples



Check Inventory



20.1 x 5.0 x 1.6 mm RoHS/RoHS II Compliant MSL Level = N/A

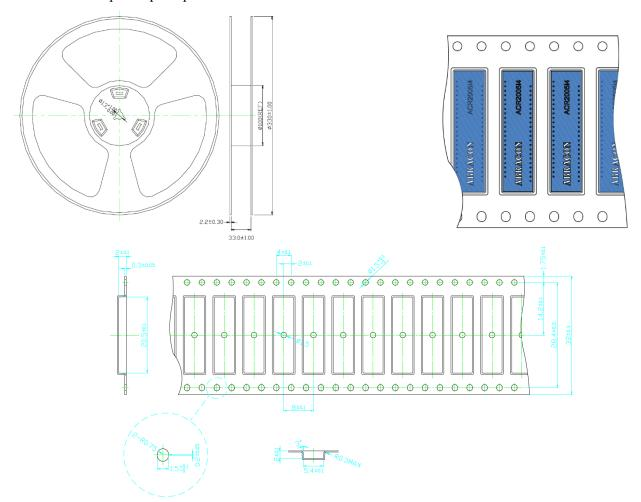
#### **Precautions**

- Do not direct solder onto the Sn electrode of the antenna pattern.
- Do not use the chip antenna in a corrosive gaseous atmosphere for example sulfur gas, chlorine gas.

#### **Packaging**

Packaging type: Tape & Reel (Blister tape to IEC 286-3, Polyester)

Number of pieces per tape: 4000



Unit: mm

ATTENTION: Abracon LLC's products are COTS – Commercial-Off-The-Shelf products; suitable for Commercial, Industrial and, where designated, Automotive Applications. Abracon's products are not specifically designed for Military, Aviation, Aerospace, Life-dependent Medical applications or any application requiring high reliability where component failure could result in loss of life and/or property. For applications requiring high reliability and/or presenting an extreme operating environment, written consent and authorization from Abracon LLC is required. Please contact Abracon LLC for more information.



5101 Hidden Creek Ln Spicewood TX 78669 Phone: 512-371-6159 | Fax: 512-351-8858

**REVISED: 07-19-21**