LOW FREQUENCY REFLOWABLE CYLINDRICAL WATCH CRYSTAL

AB26TRB

Pb in high temperature solder (exempt 7(a) per 2015/863/EU Annex) Compliant



> **FEATURES**:

- Formed leads for low cost SMD type
- Excellent shock resistance
- Reflow Capable
- Low cost for consumer applications
- IR reflow capable

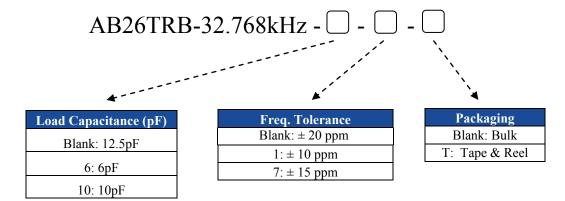
> APPLICATIONS:

- Real time clock
- Measuring instruments
- Blue-tooth and wireless applications

STANDARD SPECIFICATIONS:

Parameters	Minimum	Typical	Maximum	Units	Notes
Center Frequency		32.768		kHz	
Operating Temperature	-40		+85	°C	
Turnover Temperature	+20	+25	+30	°C	
Storage Temperature	-55		+125	°C	
Frequency Tolerance @+25°C	-20		+20	ppm	See options
Frequency Coefficient (B)		-0.035±0.01		ppm/°C ²	
Equivalent series resistance (R1)		35	50	kΩ	@25°C
Shunt capacitance (C0)		1.35		pF	
Load capacitance (CL)		12.5		pF	See options
Drive Level			1	μW	
Quality Factor		70,000			
Aging	-3		+3	ppm	@25°C±3°C First year
Insulation Resistance	500			ΜΩ	

OPTIONS & PART IDENTIFICATION: (Left blank if standard)





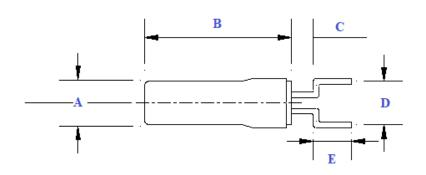
LOW FREQUENCY REFLOWABLE CYLINDRICAL WATCH CRYSTAL

AB26TRB

 $\begin{array}{c|c} \text{Pb in high temperature solder} \\ \text{(exempt 7(a) per 2015/863/EU Annex)} \end{array} \begin{array}{c|c} RoHS \\ \text{Compliant} \end{array}$



OUTLINE DIMENSIONS:

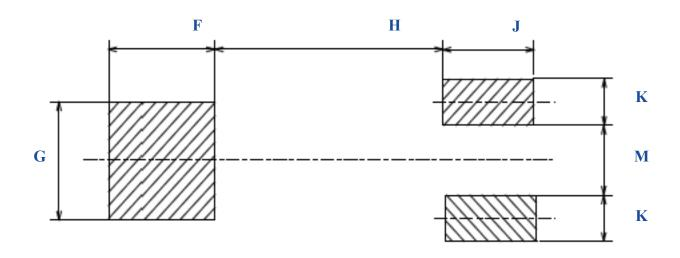


Dimension Table		
A	$\emptyset \ 1.9 \pm 0.1$	
В	6.0 ± 0.2	
C	1.0	
D	2.54 ± 0.3	
E	2.0 ± 0.3	

NOTE:

The body/can of the component is not to be soldered. To do so may cause damage to the crystal.

Use Adhesive/Bonding Materials (i.e. Rubber Adhesive, Epoxy, etc) to affix the component body to the PCB.



F	G	H	J	K	M
2.5	2.5	5.25	2.5	1.0	1.5

Dimensions: mm



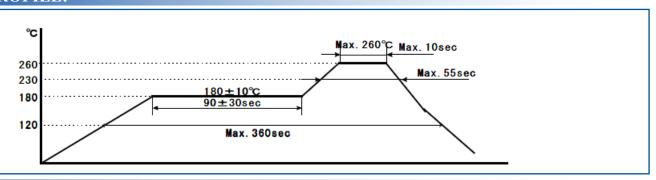
LOW FREQUENCY REFLOWABLE CYLINDRICAL WATCH CRYSTAL

AB26TRB

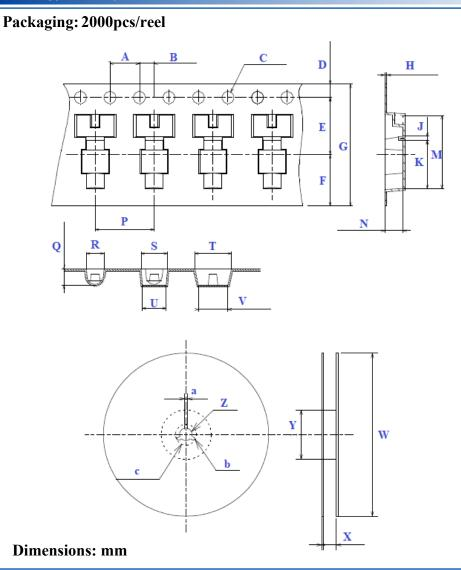
 $\begin{array}{c|c} \text{Pb in high temperature solder} \\ \text{(exempt 7(a) per 2015/863/EU Annex)} \end{array} \begin{array}{c|c} RoHS \\ \text{Compliant} \end{array}$



REFLOW PROFILE:



> TAPE & REEL:



Dimension Table		
A	4.0 ± 0.1	
В	2.0 ± 0.1	
C	$\emptyset \ 1.5 \pm 0.1$	
D	1.75 ± 0.1	
E	7.5 ± 0.1	
F	(6.75)	
H	0.3 ± 0.05	
G	16 ± 0.3	
J	0.6	
K	6.3 ± 0.1	
M	9.4	
N	2.15 ± 0.1	
P	8.0 ± 0.1	
Q	2.15 ± 0.1	
R	2.05	
S	3.6	
T	5.0	
U	3.2	
V	4.0 ± 0.1	
W	Ø 330	
X	19.5	
Y	Ø 100	
Z	Ø 13	
a	2.0	
b	R1.0	
c	$ 21 \pm 0.8 $	

ATTENTION: Abracon LLC's products are COTS – Commercial-Off-The-Shelf products; suitable for Commercial, Industrial and, where designated, Automotive Applications. Abracon's products are not specifically designed for Military, Aviation, Aerospace, Life-dependent Medical applications or any application requiring high reliability where component failure could result in loss of life and/or property. For applications requiring high reliability and/or presenting an extreme operating environment, written consent and authorization from Abracon LLC is required. Please contact Abracon LLC for more information.

