
Precision SMD TCXO/VCTCXO

AST3TQ-50







Moisture Sensitivity Level (MSL) – 3

FEATURES:

- Standard available frequencies: 10.00, 12.80, 16.384, 19.20, 19.44, 20.00, 24.576, 25.00, 26.00, 30.72, 40.00 MHz
- LVCMOS Output or Clippled Sine Wave output
- Frequency stability: ±50ppb over -40°C to +85°C operating temperature range
- Excellent Phase Noise, Harmonics and Spurious content
- Typical rms jitter of 400fs @ 40MHz carrier & 1.0ps @ 10MHz carrier over 12kHz to 20MHz BW

> APPLICATIONS:

- COTS Military Radios & other Communication Hardware
- WiMax,
- LTE, BTS
- CATV, LAN, LMDS
- GPS Tracking with Hold-Over accuracy
- Test & Measurement Equipment
- Point-to-Point communication networks

STANDARD SPECIFICATIONS:

Maximum Rating

Parameters	Rating
Storage Temperature Range	-55 to +125°C
Supply Voltage	-0.5 to 6V
Control Voltage	0 to 3V
ESD, HBM/CDM/MM	4kV/2kV/200V

Key Electrical Specifications

Parameters	Minimum	Typical	Maximum	Units	Notes
Frequency Range	10		40	MHz	
Standard Frequencies		5.384, 19.20, 19. 6.00, 30.72, 40		MHz	
Initial Frequency Tolerance (@+25°C) at shipping			±500	ppb	Relative to carrier
Frequency Stability Options					
-40°C to +85°C			±50	ppb	
Frequency Stability vs. Supply Voltage Change (Vdd±5%)			±100	ppb	
Frequency Stability vs. Load Change (Load±5%)			±200	ppb	
Aging (first year @+25°C)			±1.0	ppm	
Aging (20 years @+25°C)		±3.0	±4.6	ppm	
Supply Voltage (Vdd)	+3.135	+3.3	+3.465	V	
Supply Current (Icc)		3.0	4.0	mA	@10MHz carrier
Supply Current (ICC)		5.5	7.0	IIIA	@40MHz carrier
Control Port (Applicable for VCTCXO	only)				
Control Voltage Range (Vc)	+0.5	+1.5	+2.5	V	
Center Control Voltage (Vc)		+1.5		V	To be with-in ±500 ppb of Fc @ 25°C (at shipping)
Frequency Tuning Range	±5.00	±7.00	<±13.00	ppm	$(Vc = 1.5V \pm 1.0V)$
Tuning Slope		Positive			
Linearity			±1	%	
Port Impedance	100			kΩ	






Precision SMD TCXO/VCTCXO

AST3TQ-50





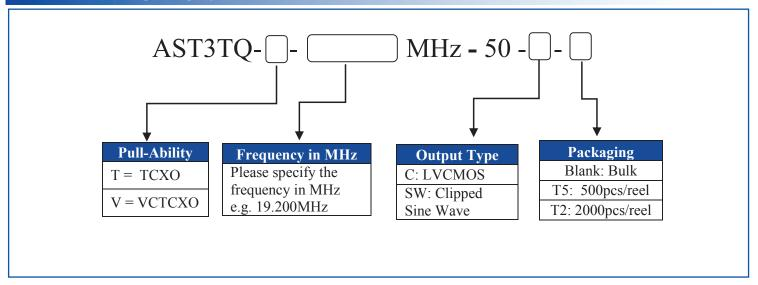


► STANDARD SPECIFICATIONS:

(Continued)

Parameters	Minimum	Typical	Maximum	Unites	Notes
			-95		Offset @10Hz
Phase Noise (10MHz carrier frequency @25°C):			-120	1	Offset @100Hz
			-140	dBc/Hz	Offset @1kHz
			-145	1	Offset @10kHz
			-150	1	Offset @100kHz
RMS Jitter (@12kHz~5MHz BW)	0.4		1.3	ps	Carrier Dependent
Clipped Sine Wave		-	-		
Output Level	0.8			Vp-p	
Output Load		10kΩ//10pF			
LVCMOS Output (Square Wave)					
V _{OH}	2.4			V	Output Load=15pF
V _{OL}			0.4	V	Output Load=15pF
Output Load			15	pF	
Duty Cycle	45		55	%	@(V _{OH} - V _{OL})/2
Rise/Fall Time			6	ns	Output Load=15pF

▶ PART IDENTIFICATION:






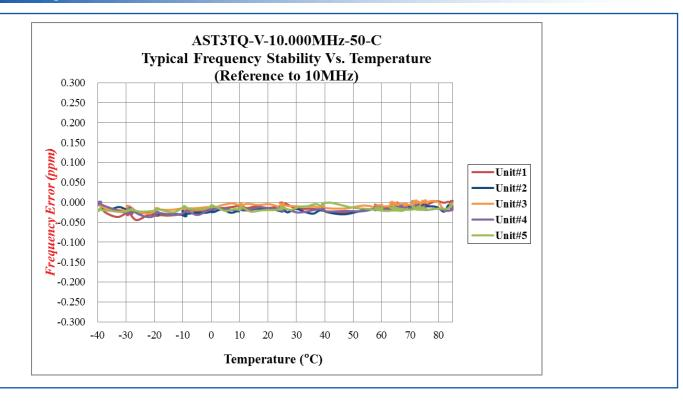
AST3TQ-50



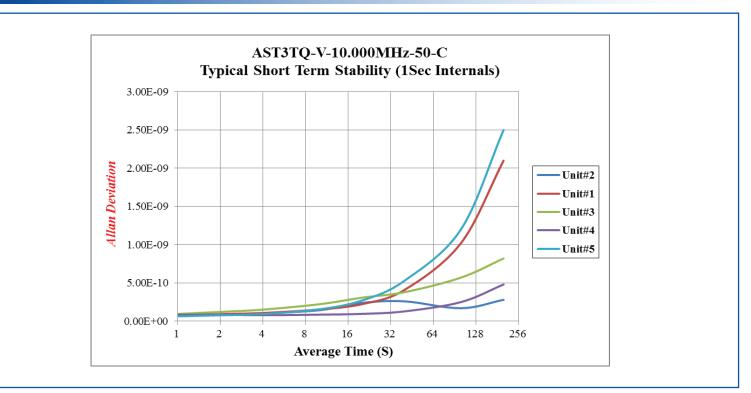




TYPICAL FREQUENCY STABILITY VS. TEMPERATURE



▼ TYPICAL SHORT TERM STABILITY








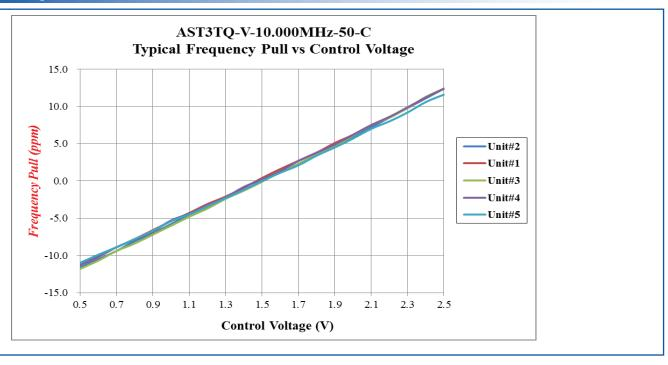
AST3TQ-50



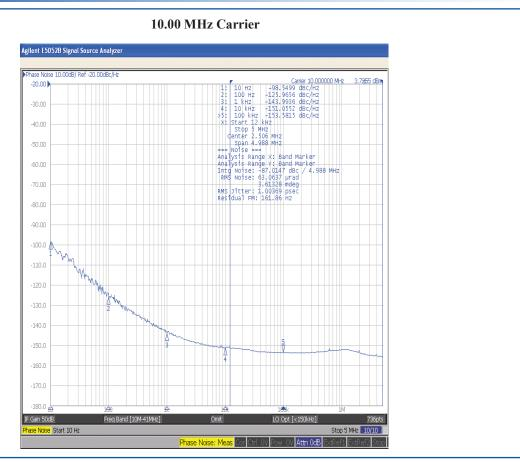




TYPICAL FREQUENCY PULL VS. CONTROL VOLTAGE



> TYPICAL PHASE NOISE








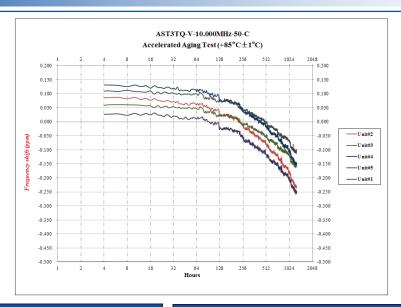
AST3TQ-50







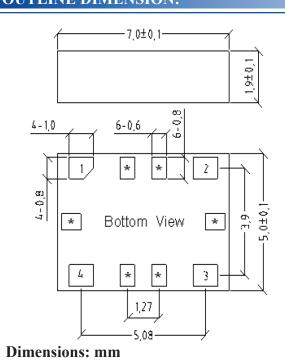
> TYPICAL AGING:

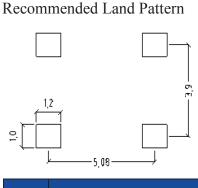


Aging Test Conditions			
Series	AST3TQ-50		
Frequency	10MHz		
Acquisition Mode	Cycle		
Acquisition Time	1129 hours		
Test Temperature	$+85$ °C \pm 1°C		
Number of Samples	5pcs		

Aging Data				
No.	Aging Time (hrs)	Aging/Day (ppm)	Projected Aging/year (ppm)	
#1	1129	-0.0039	-0.3896	
#2	1129	-0.0059	-0.5925	
#3	1129	-0.0042	-0.4202	
#4	1129	-0.0056	-0.5555	
#5	1129	-0.0055	-0.5492	

OUTLINE DIMENSION:





Pin	Function
1	NC (for TCXO)
	Vc (for VCTCXO)
2	GND
3	Output
4	Vdd
*	For factory test only

ABRACON IS ISO9001:2008 CERTIFIED




Precision SMD TCXO/VCTCXO

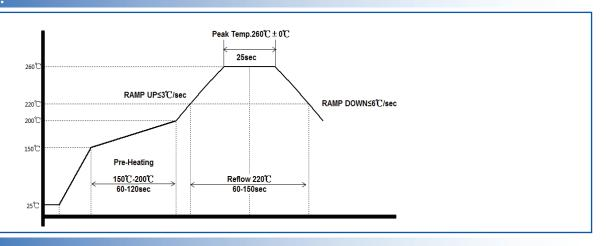
AST3TQ-50







REFLOW PROFILE:

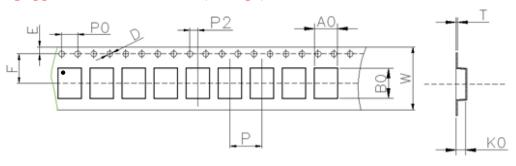


► TAPE & REEL:

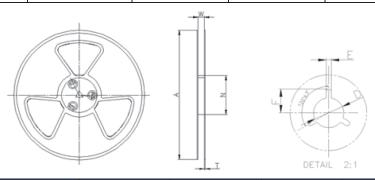
Packaging:

T5: 500pcs/reel T2: 2,000pcs/reel

MSL-3 packaging applies to MOQ=25 units (cut tape) & T5 and T2.



W	A0	B0	K0	P	F
16.0±0.3	5.7±0.15	7.6±0.15	2.4±0.15	8.0±0.1	7.5±0.1
Б		D.O.		Tr	The state of the s
E	D	P0	P2	T	



 W
 A
 N
 T
 E
 F
 D

 16.5±0.4
 330±0.5
 100±0.3
 1.8±0.2
 2.1±0.3
 10.75±0.3
 13.5+0.5/-0.2

ATTENTION: Abracon Corporation's products are COTS – Commercial-Off-The-Shelf products; suitable for Commercial, Industrial and, where designated, Automotive Applications. Abracon's products are not specifically designed for Military, Aviation, Aerospace, Life-dependant Medical applications or any application requiring high reliability where component failure could result in loss of life and/or property. For applications requiring high reliability and/or presenting an extreme operating environment, written consent and authorization from Abracon Corporation is required. Please contact Abracon Corporation for more information.





Dimensions: mm